

Model Number: NSN-102-xxxx

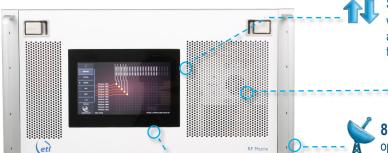
32 x 32 Ensign Extended L-band Fan-In-Fan-Out Switch Matrix / Router with

0-10dB variable gain

Typical applications:

- RF content acquisition for TVRO &IPTV headends
- Signal monitoring of satellite traffic
- Remote controlled unmanned satcom sites

signals



Switching flexibility

with the ability to split and combine feeds at the same time (FIFO)



0-10 dB Variable gain to balance input and output

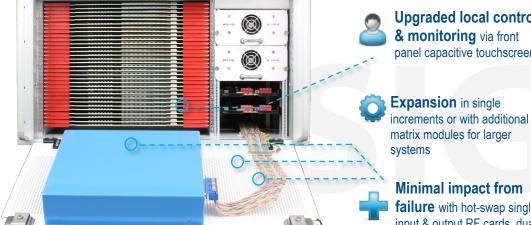




Suitable for HTS applications due to extended bandwidth



Compact up to 32 inputs x 32 outputs in a 6U high chassis



Upgraded local control & monitoring via front panel capacitive touchscreen



Self diagnostics with continuous monitoring of amplifiers, CPU's & PSU's




failure with hot-swap single input & output RF cards, dual power supplies & dual CPU's, fans



Resilience from dual redundant power supplies & **CPU** modules



Dry contact alarm port for amplifier & power supply status



Remote control & monitoring via RJ45 Ethernet port with SNMP & web browser interface



Future proof secure protocols with SNMPv3 &















www.etlsystems.com V 1.2 E&OE



Technical specifications and operating parameters

RF Parameters					
Capacity		32 inputs x 32 outputs, fully populated			
Routing		Fan-in Fan-out (FIFO)		Split and combine feeds at the same time	
Frequency Range		850-2450 MHz (Extended L-band)			
Gain	Maximum	10±1 dB		Typical, mean across band	
Gain	Minimum	0±1 dB		Typical, mean across band	
Gain Control		0 to + 10 in 0.25 dB steps		+5 dB independently settable at each input and output	
RF Connectors		50Ω SMA	50Ω BNC	75Ω BNC	75Ω F-type
		All ports DC blocked			
Gain	Full band	±1.25 dB	±1.25 dB	±1.5 dB	±1.5 dB
Flatness	Any 36MHz	±0.5 dB	±0.5 dB	±0.5 dB	±0.5 dB
Input Return Loss	Typical	18 dB	18 dB	16 dB	16 dB
	Minimum	14 dB	14 dB	10 dB	10 dB
Output Return Loss	Typical	18 dB	18 dB	16 dB	16 dB
	Minimum	14 dB	14 dB	10 dB	10 dB
Isolation (min between any 2 ports)	I/P - O/P	60 dB			
	I/P - I/P	75 dB			
	O/P - O/P	75 dB			
Group Delay		≤ 1 ns across operational bandwidth			
Noise Figure	0dB Gain	Typical: 18 dB Maximum: 20 dB		Typical, 1 input routed to 1 output	
	10dB Gain	Typical: 12 dB Maximum: 14 dB			
1dB GCP	0dB Gain	-3 dBm		Output power	
	10dB Gain	+3 dBm			
OIP3	0dB Gain	Typical: 10 dBm			
OIFJ	10dB Gain	Typical: 15 dBm			
OIP2		Typical: 23 dBm , at 0 dB gain			
Switching Time		< 50ms		From receipt of a command to implementation of path change	
Input RF Power		+ 20 dBm		Absolute maximum	

System Control			
Local Control	Via Front Panel capacitive touchscreen		
Remote Control	Ethernet via RJ45, 10BaseT/100BaseTx, ETL TCP/IP Protocol SNMPv3, HTTPS & built in Web Server		
Alarms	Dry contact (D-type) & Ethernet (RJ45) for PSU & Amp. status		

Power					
PSU Power		85-264Vac 50-60Hz	Fused 2A		
AC Consumption		150W	Max. consumption at steady state		
PSU		Dual redundant & alarmed	Diode OR. Hot swappable		
Hot-swap PSU		Yes			
CPU Redundancy		Dual redundant	Hot swappable		
Input Cards		Hot swap	Failure effects only one input port		
Output Cards		Hot swap	Failure effects only one output port		
MTTR		20 mins. 15 mins to retrieve spare part, 5 mins to replace.	Applies to LRUs only and assumed in house stock		
	Chassis	271,444	Chassis excludes HMI & RF cards		
MTBF	Combiner card	317,227			
	Divider card	317,227			

Environmental			
Operating temperature	0 to 45°C		
Storage temperature	-20°C to +75°C		
Location	Indoor use only		
Humidity	20 to 90% non-condensing		
Altitude (operational)	2,000 feet AMSL (Above Mean Sea Level)		
Altitude (storage)	3,000 feet AMSL (Above Mean Sea Level)		

Physical		
Dimensions	6U high x 560mm deep x 19" wide	
Weight	35 kg, fully populated	
Colour	RAL9003—White (Semi-Matte)	

Note 1: The specification is subject to regular reviews and will be updated from time to time as part of our continuing product development and improved spec accuracy. Note 2: Operation beyond the quoted limits stated above may cause instantaneous and permanent damage.

ETL SYSTEMS LIMITED Coldwell Radio Station Madley Hereford England HR2 9NE

TELEPHONE +44 (0)1981 259020

info@etlsystems.com

+44 (0)1981 259021

www.etlsystems.com

FACSIMILE









